DECLARATION OF EMERGENCY REGULATIONS

(Pursuant to COVID-19 State of Emergency)

Order # HB20-05.1

WHEREAS, the City of Hallandale Beach has declared a State of Emergency pursuant to Chapter 252, Florida Statutes, effective March 9, 2020 and subsequently renewed; and

WHEREAS, on March 9, 2020, Governor DeSantis issued Executive Order Number 20-52 regarding COVID-19, declaring a state of emergency in the State of Florida, and authorizing in accordance with Section 252.38, Florida Statutes, each political subdivision within the State to "waive the procedures and formalities otherwise required of the political subdivision by law pertaining to the performance of public work and taking whatever prudent action is necessary to ensure the health, safety, and welfare of the community;" and

WHEREAS, on March 11, 2020, the World Health Organization (WHO) declared COVID-19 a pandemic; and

WHEREAS, Novel Coronavirus Disease 2019 (COVID-19) is a severe acute respiratory illness that can spread among humans through respiratory transmission and other potential methods, and presents symptoms similar to those of influenza; and

WHEREAS, the City of Hallandale Beach is threatened by COVID-19 because of the apparent ability of the virus to spread rapidly among humans and overwhelm health system capacities; and

WHEREAS, COVID-19 thereby constitutes a clear and present threat to the health, safety, and welfare of the citizens and visitors of the City of Hallandale Beach; and

WHEREAS, the Centers for Disease Control and Prevention ("CDC") recently issued guidance that the general population should wear cloth face coverings to capture the respiratory droplets of asymptomatic people to slow the spread of COVID-19; and

WHEREAS, EO 20-05.1 is being issued to clarify the applicability of the mandated use of masks within the City of Hallandale Beach; and

WHEREAS, pursuant to Sections 1.01, 3.04, and 6.05 of the City's Charter, the City of Hallandale Beach Emergency Ordinance 2020-009 and Florida Statutes Chapters 252 and 870, and the Declaration of State of Emergency existing since March 9, 2020 and subsequently renewed, during a declared State of Emergency the City Manager is authorized to take actions necessary to protect public health, welfare and safety; and

NOW, THEREFORE, I, Greg Chavarria, City Manager of the City of Hallandale Beach, Florida, pursuant to the authority vested in me by the laws of the State of Florida and the City of Hallandale Beach, do hereby declare and establish that:

Section 1. All persons within the City of Hallandale Beach are required to wear cloth masks or other face coverings consistent with the current CDC and Florida Department of Health guidelines for personal protective equipment. Masks are required in public settings where other social distancing measures are difficult to maintain, especially in areas of significant community-based transmission, including, but not limit to, in grocery stores, pharmacies, restaurants (for take-out), City facilities, and gas stations.

For purposes of this Order, persons are encouraged not to utilize N95 rated masks unless engaged in providing health care, police, fire, or emergency management services or other persons engaged in life/safety activities. Whenever possible the masks should adhere to the CDC guidance attached hereto and available at https://www.cdc.gov/coronavirus/2019-ncov/prevent-getting-sick/diy-cloth-face-coverings.html.

Section 2. Enforcement. All citizens and visitors of the City of Hallandale Beach are directed to comply with these emergency regulations, which shall be strictly enforced, to cooperate with public officials and public safety personnel, and to obey and comply with the lawful direction of all properly identified public officers. This Order may be enforced by City personnel through issuance of Notices to Appear or arrest, pursuant to the provisions of Chapter 252, Florida Statutes, and other applicable state, County and City laws, rules and regulations. Any violation of any rule or regulation issued and set forth herein shall be punishable as provided in Florida Statutes Chapter 870 and/or Chapter 1, Section 1-8, Code of Ordinances, City of Hallandale Beach, and any other applicable laws.

Section 3. This order is in addition to previously issued City emergency orders, becomes effective commencing 12:00am (midnight) of April 10, 2020 and shall remain effective during the Declared State of Local Emergency unless otherwise amended or superseded.

BY:

,

Greg Chavarria, City Manager

ATTEST:

City Clerk

Use of Cloth Face Coverings to Help Slow the Spread of COVID-19

How to Wear Cloth Face Coverings

Cloth face coverings should—

- fit snugly but comfortably against the side of the face
- be secured with ties or ear loops
- include multiple layers of fabric
- · allow for breathing without restriction
- be able to be laundered and machine dried without damage or change to shape

CDC on Homemade Cloth Face Coverings

CDC recommends wearing cloth face coverings in public settings where other social distancing measures are difficult to maintain (e.g., grocery stores and pharmacies), **especially** in areas of significant community-based transmission.

CDC also advises the use of simple cloth face coverings to slow the spread of the virus and help people who may have the virus and do not know it from transmitting it to others. Cloth face coverings fashioned from household items or made at home from common materials at low cost can be used as an additional, voluntary public health measure.

Cloth face coverings should not be placed on young children under age 2, anyone who has trouble breathing, or is unconscious, incapacitated or otherwise unable to remove the cloth face covering without assistance.

The cloth face coverings recommended are not surgical masks or N-95 respirators. Those are critical supplies that must continue to be reserved for healthcare workers and other medical first responders, as recommended by current CDC guidance.

Should cloth face coverings be washed or otherwise cleaned regularly? How regularly?

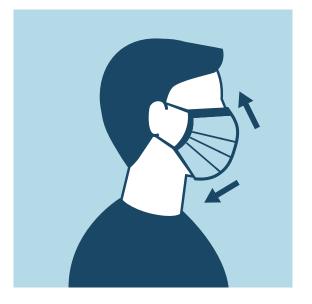
Yes. They should be routinely washed depending on the frequency of use.

How does one safely sterilize/clean a cloth face covering?

A washing machine should suffice in properly washing a cloth face covering.

How does one safely remove a used cloth face covering?

Individuals should be careful not to touch their eyes, nose, and mouth when removing their cloth face covering and wash hands immediately after removing.







cdc.gov/coronavirus

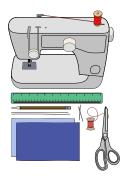
CS316353B 04/04/2020, 12:22 PM

Sewn Cloth Face Covering

Materials

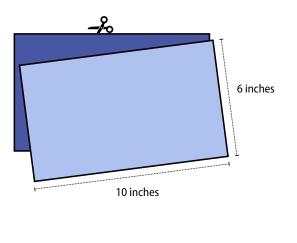
- Two 10"x6" rectangles of cotton fabric
- Two 6" pieces of elastic (or rubber bands, string, cloth strips, or hair ties)

- Needle and thread (or bobby pin)
- Scissors
- Sewing machine

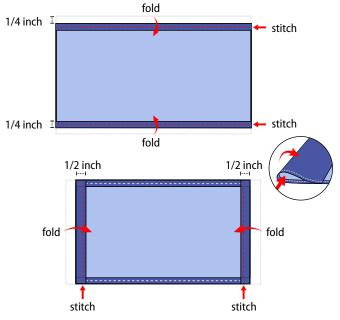


Tutorial

1. Cut out two 10-by-6-inch rectangles of cotton fabric. Use tightly woven cotton, such as quilting fabric or cotton sheets. T-shirt fabric will work in a pinch. Stack the two rectangles; you will sew the cloth face covering as if it was a single piece of fabric.

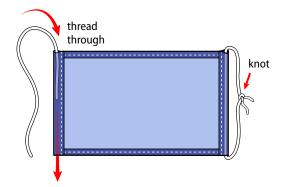


2. Fold over the long sides ¼ inch and hem. Then fold the double layer of fabric over ½ inch along the short sides and stitch down.

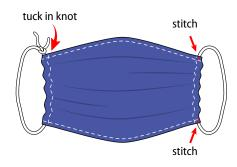


3. Run a 6-inch length of 1/8-inch wide elastic through the wider hem on each side of the cloth face covering. These will be the ear loops. Use a large needle or a bobby pin to thread it through. Tie the ends tight.

Don't have elastic? Use hair ties or elastic head bands. If you only have string, you can make the ties longer and tie the cloth face covering behind your head.



 Gently pull on the elastic so that the knots are tucked inside the hem.
Gather the sides of the cloth face covering on the elastic and adjust so the cloth face covering fits your face. Then securely stitch the elastic in place to keep it from slipping.

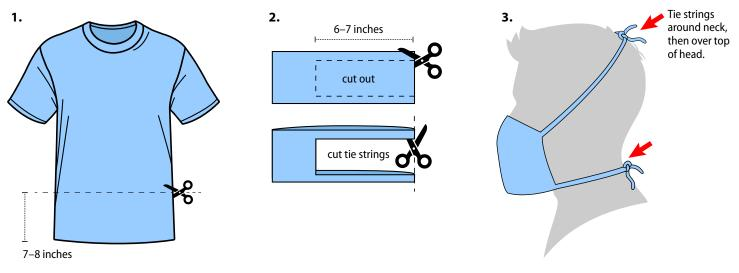


Quick Cut T-shirt Cloth Face Covering (no sew method)

Materials

- T-shirt
- Scissors

Tutorial



Bandana Cloth Face Covering (no sew method)

Materials

Coffee filter

- Bandana (or square cotton cloth approximately 20"x20")
- Rubber bands (or hair ties)
- Scissors (if you are cutting your own cloth)

Tutorial

